# **Indoor Air Quality in Bourbon County, Kentucky Public Venues, 2010**

Ellen J. Hahn, PhD, RN Kiyoung Lee, ScD, CIH Heather E. Robertson, MPA Hilarie Sidney

November 10, 2011

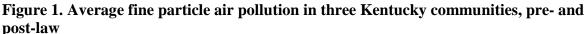
Funding for the study was provided by the Bourbon County Health Department through a grant from the Kentucky Department for Public Health, Tobacco Prevention and Cessation Program.

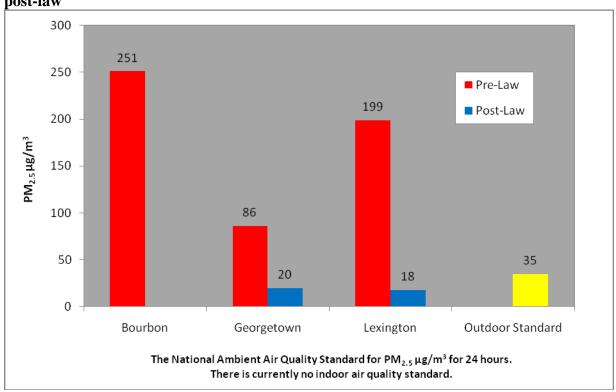
# **Executive Summary**

Indoor air quality was assessed in 8 public venues in Bourbon County, Kentucky. Fine particulates were measured from May 21 to July 1, 2010, using the TSI SidePak AM510 Personal Aerosol Monitor. The average  $PM_{2.5}$  level from the 8 locations was compared to the average  $PM_{2.5}$  levels in Georgetown and Lexington, Kentucky before and after implementation of their smoke-free laws, as well as the outdoor National Ambient Air Quality Standard (NAAQS;  $35\mu g/m^3$ ) for 24 hours.

# Key findings of the study are:

- The level of indoor air pollution in public venues measured in Bourbon County (average  $PM_{2.5} = 251 \mu g/m^3$ ) was approximately 12.6 times higher than Georgetown and 13.9 times higher than Lexington after implementation of their smoke-free laws (see Figure 1). Further, the level of indoor air pollution in Bourbon County's public venues was 7.2 times higher than the National Ambient Air Quality Standard for *outdoor* air.
- The 8 public venues had average PM<sub>2.5</sub> levels ranging from 19 to 864μg/m³ (see Figure 2). Air pollution in 6 of the 8 venues equaled or exceeded the National Ambient Air Quality Standard for *outdoor* air.





## Introduction

Secondhand smoke (SHS) contains at least 250 chemicals that are known to be toxic. There is no safe level of exposure to SHS. SHS damages the DNA, blood vessels, and lung tissue, causing cancer, heart, and lung disease. SHS exposure is the third leading cause of preventable death in the United States. SHS is a mixture of the smoke from the burning end of tobacco products (sidestream smoke) and the smoke exhaled by smokers (mainstream smoke). An estimated 3,000 nonsmokers die from lung cancer and over 46,000 nonsmokers die from heart disease every year in the U.S due to SHS exposure. It is estimated that 40.1% of nonsmokers in the United States have biological evidence of SHS exposure.

Currently in the U.S., 21,875 local municipalities are covered by either local or state 100% smoke-free laws in workplaces and/or restaurants and/or bars.<sup>5</sup> It is estimated that approximately 48% of the U.S. population is protected by clean indoor air regulations that cover virtually all indoor worksites including bars and restaurants. There are 3,397 local ordinances or regulations that restrict smoking to some extent in workplaces across the United States and Washington D.C.<sup>5</sup> The extent of protection provided by these laws varies widely from community to community.

As of October 1, 2011, 30 Kentucky communities had implemented smoke-free laws or adopted smoke-free regulations. The most comprehensive ordinances/regulations, 100% smoke-free workplace and 100% smoke-free enclosed public place laws, have been implemented in 18 communities: Ashland, Bardstown, Bowling Green, Campbellsville, Clark County (Board of Health regulation), Danville, Elizabethtown, Georgetown, Glasgow, Hardin County (unincorporated areas), Lexington-Fayette County, London, Louisville, Madison County (Board of Health regulation), Morehead, Prestonsburg, Radcliff, and Woodford County (Board of Health regulation), Kentucky. Bullitt County's Board of Health has adopted a comprehensive regulation but it is delayed pending court action. The next most comprehensive ordinances, 100% smoke-free enclosed public place laws, have been implemented in three communities: Frankfort, Letcher County, and Paducah. Nine communities have enacted partial smoke-free laws, protecting workers and patrons in some public venues: Beattyville, Daviess County, Henderson, Hopkins County, Kenton County, Oak Grove, Oldham County, Paintsville, and Pikeville.

The purpose of this study was to (a) assess air quality in Bourbon County, Kentucky public venues; and (b) compare the results to Georgetown and Lexington, Kentucky air quality data before and after their smoke-free laws took effect.

#### Methods

Between May 21, and July 1, 2010, indoor air quality was assessed in 8 indoor public venues located in Bourbon County. Sites were of various sizes; some sites were individually owned establishments or government entities, and some were part of local or national chains.

A TSI SidePak AM510 Personal Aerosol Monitor (TSI, Inc., St. Paul, MN) was used to sample and record the

TSI SidePak AM510 Personal Aerosol Monitor



levels of respirable suspended particles in the air. The SidePak uses a built-in sampling pump to draw air through the device and the particulate matter in the air scatters the light from a laser to assess the real-time concentration of particles smaller than  $2.5\mu m$  in micrograms per cubic meter, or  $PM_{2.5}$ . The SidePak was calibrated against a light scattering instrument, which had been previously calibrated and used in similar studies. In addition, the SidePak was zero-calibrated prior to each use by attaching a HEPA filter according to the manufacturer's specifications.

The equipment was set to a one-minute log interval, which averages the previous 60 one-second measurements. For each venue, the first and last minute of logged data were removed because they are averaged with outdoor and entryway air. The remaining data points were summarized to provide an average PM<sub>2.5</sub> concentration within each venue. The Kentucky Center for Smoke-free Policy (KCSP) staff trained researchers from the Bourbon County Health Department and community volunteers who did the sampling and sent the data to KCSP for analysis. Sampling was discreet in order not to disturb the occupants' normal behavior.

# Statistical Analyses

Descriptive statistics including the venue volume, number of patrons, number of burning cigarettes, and smoker density (i.e., average number of burning cigarettes per 100 m<sup>3</sup>) were reported for each venue and averaged for all venues.

## **Results**

The public venues were visited over 42 days for an average of 64 minutes (range 47-97 minutes). Visits occurred at various times of the day from 6:45 AM to 12:00 AM. The average size of the Bourbon County venues was 930 m³ (range 67-3179 m³) and the average smoker density was 0.72/100 m³. On average, 43 patrons were present per venue and 4.3 burning cigarettes per venue were observed. Descriptive statistics for each venue are summarized in the Table.

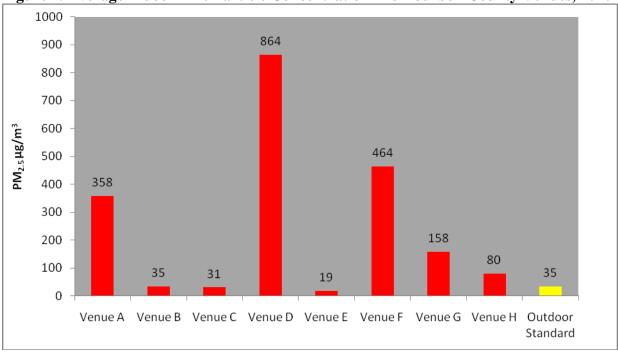
As depicted in Figure 1, the average level of indoor air pollution in the Bourbon County venues  $(251\mu g/m^3)$  was approximately 12.6 times higher than Georgetown and 13.9 times higher than Lexington after implementing their smoke-free laws. Further, the level of indoor air pollution in Bourbon County public venues was 7.2 times higher than the National *outdoor* Ambient Air Quality Standard  $(35\mu g/m^3)$  for 24 hours.

Figure 2 shows the average level of indoor air pollution in each of the 8 tested venues in Bourbon County. The average  $PM_{2.5}$  levels ranged from  $19\mu g/m^3$  to  $864\mu g/m^3$ . Air pollution in 6 venues equaled or exceeded the National Ambient Air Quality Standard for *outdoor* air (NAAQS;  $35\mu g/m^3$ ).

Table. Air Quality Data for 8 Venues in Bourbon County, Kentucky, May-July, 2010

Venue	Date Sampled	Size (m <sup>3</sup> )	Averag e # people	Averag e # burning cigs	Smoker density (#bc/100m <sup>3</sup> )	Average PM <sub>2.5</sub> levels (µg/m³)
Venue A	5/21/2010	841	79	9.0	1.07	358
Venue B	5/24/2010	67	3	0.6	0.89	35
Venue C	6/2/2010	793	9	0.4	0.05	31
Venue D	6/5/2010	408	75	9.4	2.31	864
Venue E	6/10/2010	3179	19	0.3	0.01	19
Venue F	6/12/2010	1589	142	13.8	0.87	464
Venue G	6/29/2010	382	15	0.3	0.07	158
Venue H	7/1/2010	180	5	0.9	0.47	80
Averages		930	43	4.3	0.72	251

Figure 2. Average Indoor Fine Particle Concentration in 8 Bourbon County Venues, 2010



#### **Discussion**

The average  $PM_{2.5}$  level in 8 Bourbon County, Kentucky venues was  $251\mu g/m^3$ , which is 7.2 times higher than the National Ambient Air Quality Standard for *outdoor* air set by the EPA. There were over 80 EPA cited epidemiologic studies in creating a particulate air pollution standard in 1997. To protect the public's health, the EPA set a new limit of  $35 \mu g/m^3$  on December 17, 2006 as the average level of exposure over 24-hours in *outdoor environments*. There is no EPA standard for indoor air quality.

At least two Kentucky air quality studies have demonstrated significant improvements in air quality as a result of implementing a comprehensive smoke-free law. Hahn et al. showed a 91% decrease in indoor air pollution after Lexington, Kentucky implemented a smoke-free law on April 27, 2004. The average level of indoor air pollution was 199  $\mu g/m^3$  pre-law and dropped to 18  $\mu g/m^3$  post-law. Average levels of indoor air pollution dropped from 86  $\mu g/m^3$  to 20  $\mu g/m^3$  after Georgetown, Kentucky implemented a comprehensive smoke-free law on October 1, 2005. Similarly, other studies show significant improvements in air quality after implementing a smoke-free law. One California study showed an 82% average decline in air pollution after smoking was prohibited. When indoor air quality was measured in 20 hospitality venues in western New York, average levels of respirable suspended particle (RSP) dropped by 84% after a smoke-free law took effect. On the supplementation of the supplementation of

Other studies have assessed the effects of SHS on human health. Hahn et al. found a 56% drop in hair nicotine levels in a sample of workers after Lexington implemented a smoke-free law, regardless of whether workers were smokers or nonsmokers. Workers were also less likely to report colds and sinus infections after the law went into effect. Similarly, Farrelly et al. also showed a significant decrease in both salivary cotinine concentrations and sensory symptoms in hospitality workers after New York State implemented a smoke-free law in their worksites. Smoke-free legislation in Scotland was associated with significant improvements in symptoms, spirometry measurements, and systemic inflammation of bar workers. The significant improvement of respiratory health was reported in only one month after smoke-free law.

There is no longer any doubt in the medical or scientific communities that SHS is a significant public health problem. In 2006, U.S. Surgeon General Carmona, said "The scientific evidence is now indisputable: secondhand smoke is not a mere annoyance. It is a serious health hazard that can lead to disease and premature death in children and nonsmoking adults." In 2010, U.S. Surgeon General Benjamin reported that tobacco smoke causes immediate blood vessel, lung tissue, and DNA damage causing heart disease, lung disease, and cancer.<sup>3</sup>

Many millions of Americans, both children and adults, are still exposed to secondhand smoke in their homes and workplaces. Approximately 40.1% nonsmokers in the United States have biological evidence of SHS exposure. U.S. Surgeon General Carmona said, "Eliminating smoking in indoor spaces fully protects nonsmokers from exposure to secondhand smoke. Separating smokers from nonsmokers, cleaning the air, and ventilating buildings cannot eliminate exposure of nonsmokers to secondhand smoke."

### **Conclusions**

This study demonstrated that workers and patrons in Bourbon County public venues are exposed to harmful levels of SHS. On average, workers and patrons in Bourbon County were exposed to indoor air pollution levels approximately 7.2 times the National Ambient Air Quality Standard, and the level of indoor air pollution in these venues was 12.6 times higher than Georgetown and 13.9 times higher than Lexington's average PM<sub>2.5</sub> levels after implementation of their smokefree laws. When smoking is completely prohibited, air quality significantly improves.

#### References

- 1. National Toxicology Program. 10<sup>th</sup> Report on Carcinogens. Research Triangle Park, NC: U.S. Department of Health and Human Services, Public Health Service, National Toxicology Program, December 2002.
- 2. United States Department of Health and Human Services. *The Health Consequences of Involuntary Exposure to Tobacco Smoke: A Report of the Surgeon General.* Atlanta, GA: Department of Health and Human Services, Public Health Service, Centers for Disease Control and Prevention, National Center for Chronic Disease and Prevention and Promotion, Office of Smoking and Health; 2006.
- 3. U.S. Department of Health and Human Services. *How Tobacco Smoke Causes Disease: The Biology and Behavioral Basis for Smoking-Attributable Disease: A Report of the Surgeon General.* Atlanta, GA: U.S. Department of Health and Human Services, Center for Disease Control and Prevention, National Center for Chronic Disease Prevention and Health Promotion, Office on Smoking and Health, 2010.
- 4. Centers for Disease Control and Prevention. "Vital signs: Nonsmokers' exposure to secondhand smoke---United States, 1999-2008." *MMWR*, 2010;59(35): 1141-1146.
- 5. Americans for Nonsmokers' Rights. *Overview list: How many smoke-free laws*. October 7, 2011. Retrieved October 17, 2011 from http://no-smoke.org/pdf/mediaordlist.pdf.
- 6. U.S. Environmental Protection Agency. National Ambient Air Quality Standards for Particulate Matter; Final Rule. Federal Register 1997; 62(138): 38651-38701.
- 7. Hahn, E, Lee, K, Okoli, Z, Troutman, A, Rowan, R. Smoke-free Laws and Indoor Air Pollution in Lexington and Louisville. *Louisville Medicine*, 2005; 52(10): 391-392.
- 8. Lee, K., Hahn, E.J., Riker, C., Head, S. Seithers, P. Immediate impact of smoke-free laws on indoor air quality. *Southern Medical Journal*, 2007; 100(9): 885-889.
- 9. Ott, W, Switzer, P, Robinson, J. Particle concentrations inside a tavern before and after prohibition of smoking: Evaluating the performance of an indoor air quality model. *Journal of the Air Waste Management Association*, 1996; 46:1120-1134.

- 10. Centers for Disease Control and Prevention. Indoor air quality in hospitality venues before and after implementation of a clean indoor air law—Western New York, *MMWR*, 2003, November 12, 2004, 53(44); 1038-1041.
- 11. Hahn, E.J., Rayens, M.K., York, N., Okoli, C.T.C., Zhang, M., Dignan, M., Al-Delaimy, W.K. Effects of a smoke-free law on hair nicotine and respiratory symptoms of restaurant and bar workers. *Journal of Occupational and Environmental Medicine*, 2006; 48(9): 906-913
- 12. Farrelly, M, Nonnemaker, J, Chou, R, Hyland, A, Peterson, K, Bauer, U. Change in hospitality workers' exposure to secondhand smoke following the implementation of New York's smoke-free law. *Tobacco Control*, 2005; 14: 236-241.
- 13. Menzies, D, Nair, A, Williamson, P, Schembri, S, Al-Khairalla, M, Barnes, M, Fardon, T, McFarlane, L, Magee, G, Lipworth, B. Respiratory symptoms, pulmonary function, and markers of inflammation among bar workers before and after a legislative ban on smoking in public places. *JAMA*, 2006; 296: 1742-1748.